AB Series Heaters

"AB" and Compact "AB" Flanged Immersion Heaters

An Alternative to Screw Plug Heaters

Introducing the newest members of the Warren Electric Immersion Heater Family...

A SERIES OF FLANGED HEATERS TO REPLACE SCREW PLUG HEATERS

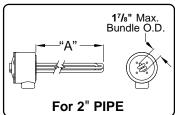


Consider a new approach to your screw plug heaters, particularly 2", 2½", and 3" NPT sizes mounted in tanks or vessels!

Insertion or removal of a screw plug heater often requires a large open end wrench *and the room to swing the wrench handle*. In addition, it requires a lot of torque and many problems may occur such as breaking fittings, shifting pipe, etc.

The alternative? The Warren Electric "AB" and Compact "AB" Family of Flanged Heaters. A ⁷/₁₆" box, openend, or short ratchet wrench is all that is required to tighten or loosen the "AB" series flanges.

If you decide to change from a Screw Plug design to a convenient Flanged design your installers and customers will really appreciate it!



g. 1.1

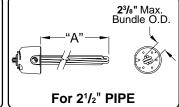


Fig. 1.2

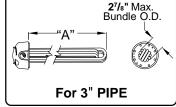


Fig 13

"AB" Flanged Heater designs are available with element sheaths of steel, stainless steel, copper, or incoloy on steel or stainless steel flanges, and with thermostats, thermowells, or thermocouples. Most are available with manual reset over-temperature controls, pilot lights, and external temperature control knobs.

"AB" models are on $4^{1}/2$ " O.D. flanges and are designed to fit in 2", $2^{1}/2$ ", or 3" pipe. For those applications where there is limited space, we also offer the Compact "AB" Family of Flanged Heaters - $3^{1}/2$ " O.D. flanges to fit in 2" pipe and 4" O.D. flanges to fit in $2^{1}/2$ " pipe.



Warren Electric Corporation

"AB" & Compact "AB" Flanged Heaters

Electric Process Heaters for Industry

"AB" and Compact "AB" Flanged Immersion Heaters

Frequently Asked Questions						
Question I. We've been using screw plug heaters for years - why even consider changing to a flanged heater?	A. Ever have a screw plug to remove that wasn't easily accessible due to the wrench size needed to turn it? A ⁷ / ₁₆ " box, open end, or short ratchet socket wrench is all that's required for <u>all</u> three sizes (2", 2 ¹ / ₂ ", or 3") of Warren Electric "AB" and Compact "AB" Flanged Heaters!					
Question II. What about existing equipment already designed for a screw plug?	A. Take a look at Fig 3.2 on page 3. Just screw in the adaptor and the conversion is <u>done!</u> You are now ready for a Warren Electric "AB" Flanged Heater.					
Question III. How do I line up the conduit for the electrical service?	A. Warren Electric Mounting Adaptors are available in two styles - Fixed or Rotating (see page 3). If you suspect the conduit location might be a problem, order the Rotating Flange Adaptor which allows a conduit position anywhere in 360 degrees.					
Question IV. Which is the least expensive: A screw plug or a Warren Electric compact Flanged Heater?	A. There is very little difference in heater cost but there may be a BIG difference in your labor time & cost - consider the "AB" and Compact "AB" Flanged Heaters because of the convenient features.					
Question V. Why haven't we heard of these flanges before? Are they a proven design?	A. We've been using them for over 35 years in the <u>oil burner trade!</u> It works, it's tested, and it doesn't leak! It's <u>new</u> for other uses - tanks, parts washers, small pressure vessels, and particularly confined spaces.					
Question VI. Why bother changing from a screw plug to the Warren "AB" & Compact "AB" Flanged series?	You will make it easier for everyone. You will save time changing your heater - it's that simple!					

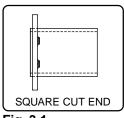
Heater "AB" & Compact "AB" Design Selector								
X	RUHTR -	_5_	- 2	- <u>14</u>	<u> </u>	EP _	* 3_	
TEMPERATURE CONTROL	FLANGE SIZE AND PIPE	WATTAGE (KW)	VOLTAGE (VOLTS)	IMMERSED LENGTH (INCHES)	ELEMENT SHEATH MATERIAL	OPTIONAL MODIFICATIONS Blank = General Purpose Terminal Enclosure	PHASE	
X = No Thermostat 1- = 0° - 100° F	PUHTR = 41/2" O.D. for 2" Sch. 40 Pipe RUHTR = 41/2" O.D. for 21/2" Sch. 40 Pipe CUHTR = 41/2" O.D. for 3" Sch. 40 Pipe PCHTR = 31/2" O.D.		1 = 120 2 = 240 3 = 380 4 = 480 5 = 550 Others (Use full numbers)		C = Copper IC = Incoloy SS = Stainless Steel Blank = Steel	LT = Weather- Resistant EP = Explosion- Resistant EP/LT = Explosion /Weather- Resistant Y = Stainless Flange	*3 = 3 phase Blank = Single Phase	
7- = RTD	for 2" Sch. 40 Pipe RUTR = 4" O.D. for 21/2" Sch. 40 Pipe	The above model (XRUHTR-5-2-14C-EP*3) has no thermostat, a 4 ¹. O.D. Flange and is designed to fit in a 2¹/₂" Sch. 40 Pipe. It is 5 KW (5000 watts), 240 volts with an immersion length of 14", copper sheat elements, explosion-resistant terminal enclosure, 3 phase.						

Warren Electric Corporation

"AB" and Compact "AB" Flanged Immersion Heaters

Mounting Adaptors

The mounting adaptor's flanged end is a ring that has a bolt hole pattern which matches your AB heater flange. It is available in either Fixed or Rotating style. The decision to use either the Fixed or Rotating Adaptor depends on the importance of the need to alter the conduit location.



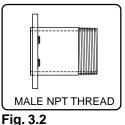


Fig. 3.1

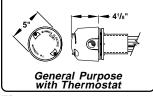
Mounting adaptors are available for new installations or conversions from a former screw plug heater.

The other end of the Fixed or Rotating Adaptor that attaches to your tank or pipe may have a square cut or male NPT threaded end . The square cut end is appropriate for welding to a tank or pipe (Fig. 3.1). Use the threaded end if you are converting a screw plug installation to a convenient flange (Fig. 3.2). The threaded adaptor end screws into the same coupling where the screw plug heater was.

- Adaptors are either steel or stainless steel.
- Available in pipe sizes to match the "AB" series heaters.
- Adaptors have machined flanged ends for gasketing against the heater flange.

Terminal Enclosures

Heavy duty General Purpose terminal enclosures (Fig. 3.3 and 3.4), with or without thermostats, are standard and provide superior mechanical protection for your heater's wiring, terminals, and thermostat. They are constructed from heavy gauge cast aluminum as opposed to the "tin can" style often seen with other brands and are available with an External **Control Knob** for the thermostat. (Fig. 1.2)



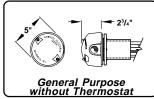
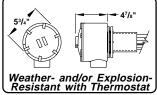


Fig. 3.3

Fig. 3.4

Also available:

- Weather- and/or Explosion-Resistant enclosures (Fig. 3.5)
- **Economy** enclosures (Fig 3.6)
- Smaller compact terminal enclosures for the "AB" Compact Flanges. Please consult factory.



Economy without Thermostat

Fig. 3.5

Fig. 3.6

Specifications

"AB" & Compact "AB"	2" Pipe	21/2" Pipe	3" Pipe			
•	Flanged	Flanged	Flanged			
Flanged Heaters	Heaters	Heaters	Heaters			
Wattage (Maximum)	49 KW	9 KW 49 KW 9				
Voltage	Up to 600 volts					
Phase	1 or 3 phase					
"AB" Flange Size	4 ½" O.D.					
"AB" Compact Flange Size	3 ¹ / ₂ " O.D.	NA				
Pressure Rating	150 PSI (300 PSI available, Consult Factory)					
Flange Material	Steel or Stainless Steel					
Element Sheath Material	Steel, Stainless Steel, Copper, Incoloy					
Mounting Adaptors	Fixed or Rotating, (Square Cut or Threaded End)					
Adaptor Standard Length	3 3/8"	3 7/8"	4"			

Larger Flanged, Screw Plug, and Circulation Heaters are also available. Casings and assemblies are manufactured to your specifications. Please consult factory.

Warren Electric Corporation



AB and Compact AB Heater "Quick Quote"

Warren Electric Corporation

36 Franklin Street, P.O. Box 86 Warren, Rhode Island 02885-0086 USA TOLL FREE: 877 399-4328



TEL: 401 245-3700 FAX: 401 245-9331

					_				
Name				Title					`
Company									
Address									
City		State	Zip _		_ Country				
Te	el: () _	-	Ext	F	ax: ()			
APPLICATION	Please	complete	as much	inform	ation as	possible:	•		
Quantity	☐ New App	lication			ally Mounte	_	ertically	Mounte	ed
	•	nent Model	#	#Manufacturer					
("AB" FLANGED H									
Replaces Screw	Plug Size:	□2" NPT [☐2 ¹/2" NP	Γ □3" N	PT Comp	act Require	d: □`	Yes □	No
Flange Material:	□Steel □	Stainless Ste	el Press u	ire Ratin	g: □150 F	PSI 300 P	PSI □O	ther:	
Tank Adaptor:		Material:	□Steel	□Stain	less Steel	Length:"			
[⊒No □	Fixed	Rotat	ting	□s	quare Cut	□Th	readed	
ELEMENT SHEAT	Н								
Material: □	Steel □St	ainless Steel	□Сор	per 🔲	ncoloy	□Other:		_	
TECHNICAL REQU	JIREMENTS								
Voltage:		hase: 🗌 Si		ee I	KW Requir	ed (IF KNOW	N):		
Immersion Leng	th: Min	" Max _	"	Operation	ng Tempera	ature:	°F c	r	° C
Fluid/Gas to be H	leated:				Watt D	ensity:			WSI
CONTROLS					T				
∐N Thermostat: ☐0°	one ° 100°F (-1	8° 38°C)	Other:°F or°C)		Thermoo		RTD:		
Thermostat: ☐6	0° 250°F (<i>°</i>	16° 121°C)			Type ""		Resistance Ω		
	<u>)</u>		LI GND'D	DNo. o	No. of Wires:				
(TERMINAL ENCLO						_			
Type:	☐General ☐Weathe	Purpose r-Resistant		losion-Re losion/We	sistant ather-Resis]Econo	my	
Please comple	te the foll								
Volume of Fluid		1		-		n x" H	- 1	Tank To	•
to be Heated:	Gallons	or					ПОр		
Desired remperature to Maintain:					nk 🛚	Vertical Tanl		Clo	
	° F or	° C	Tank Inst	ulation:	□None	□1" □2	2" 🔲 🤇	Other _	"
/ · · · · · · · · · · · · · · · · · · ·			Recommendation will be provided using the above parameters assuming fluid is in a static state. If the fluid is continuously circulating out of the tank,						
			_			hour or gallon	=		۰.
Initial Heat Up Time (if required): Hours						nperature:			
-						emperature:			
Other Requireme	nts and Add	ditional Heaf	t Loss Cor	nsideratio	ons: Please	e attach sheet f	for additio	nal inforn	nation